परमाणुऊर्जाशिक्षणसस्ंथा

Atomic Energy Education Society


Class/Sec: III /	Subject: Mathematics	Date:									
Name of the Student:		Roll no.:									
<u>Lesson – 4 Lond and short</u>											
A. Tick the (✓) correct answer.											
1. 1 m = cm											
a. 50 b. 10	c. 1000	d. 100									
2. 1cm = mm											
a. 100 b. 1000	c. 10	d.50									
3. The pencil is	_ cm long.										
	11	וון וו									
a. 7.2 cm b. 8 m	c. 7.2 m	d. 7.6 m									
4. Height of your mother is measu	ared in										
a. mm b. cm	c. km	d. m									
5.2 m 250 cm =	_cm										
a. 545 b. 450	c. 560	d. 4									

B. Look at the picture and fill in the blanks.

of


The

1. The length of the fish is _____ cm.




2. The length the eraser is _____

cm.



3. The length of the leaf is _____.cm.



length of the sharpener is _____ cm.



C. Match the following.

Length of an earthworm
Height of a child
Width of a finger nail
Length of a saree
Distance from home to school

2 kilometer5 meters10 centimeters1 centimeters1 meter

D. Do as directed.

i	Convert	the f	follow	ing	into	cm	and	mm
1.	Convert	uic i	LOTTO W	1115	\mathbf{n}	CIII	ana	111111.

- a. 2 m =_____ cm
- b. $4m\ 250\ cm =$ ____ cm
- c. 22 m 500 cm = ____ cm
- d. $45 \text{ m} = \underline{\qquad} \text{cm}$
- e. 2 cm = ____ mm
- f. 4cm 54 mm = ____ mm
- g. 200 cm = ____mm
- h. 66cm 56 mm = mm
- ii. Draw a line segment (use scale) for the following. Also name the line segment.
 - a) 4 cm

b) 7.4 cm

c) 2 cm

d) 10.5 cm

e) 6.6 cm

iii. Look at the map of the Agra and answer the following questions.

Babarpur Forest Agra Fort To Fatehpur Sikri Taj Mahal Taj Foreste Agra Cantt Railway Station

Tick $(\sqrt{})$ the correct answer.

a. Which is nearest from Agra Cantt. Railway Station - Taj Mahal or FatehpurSikri? Page 4 of 5

..... shows the railway line.

- b. Which of these is farther to the railway line:
 - 1. Babarpur forest or Taj forest?
 - 2. Agra Fort or Taj Mahal?
- c. Which is close to the river Yamuna:
 - 1. Agra fort or the Railway Station?
 - 2. Taj Mahalor the Agra Cantt. Railway Station?
- iv. Chitti the ant wants to reach the grains help her find the shortest route. Can you draw a shortest route for her? Which is the longest route which she should not take?

